

Collection Period End Date:

30-Jun-2018

#### **Statement Summary**

Section		Page
1	Contents	1
2	Notes	2 - 6
3	Ledgers & Accounts	7 - 8
4	Available Funds	9
5	Pre-Enforcement Interest Payment Priorities	10 - 11
6	Pre-Enforcement Principal Payment Priorities	12 - 13
7	Portfolio Information	14 - 16
8	Permitted Variations	17
9	Revolving & Offering Period Checks	18
10	Portfolio Tests	19 - 22

#### **Deal Information**

Sagres - Sociedade de Titularização de Créditos, S.A. Closing Date: 06-Mar-2015 Issuer: Originator: Caixa Económica Montepio Geral Payment Date: 25-Jul-2018 Caixa Económica Montepio Geral 01-Jun-2018 Servicer: Collection Period Start Date: The Law Debenture Trust Corporation p.l.c. Common Representative: 30-Jun-2018 Collection Period End Date: Citibank, N.A., London Branch Transaction Manager:


Citibank N.A.
Agency and Trust
Citigroup Centre
Canada Square, Canary Wharf
London, E14 5LB
United Kingdom





#### **Notes - Current Period Distributions**

Class	CCY	Original Principal Balance	Beginning Principal Balance	Interest Paid	Principal Paid	Total Distributions	Additional Note Issuance	Ending Pool Factor	Ending Principal Balance
Class A	€	545,900,000.00	51,276,710.56	33,354.49	31,407,960.57	31,441,315.06	0.00	0.036396	19,868,749.99
Class B	€	76,400,000.00	76,400,000.00	78,310.00	0.00	78,310.00	0.00	1.000000	76,400,000.00
Class C	€	87,300,000.00	87,300,000.00	191,335.41	0.00	191,335.41	0.00	1.000000	87,300,000.00
Class D	€	398,500,000.00	398,500,000.00	0.00	0.00	0.00	0.00	1.000000	398,500,000.00
Class S	€	16,200,000.00	21,100,000.00	1,476,339.29	0.00	1,476,339.29	0.00	1.000000	21,100,000.00





Collection Period End Date:

30-Jun-2018

N	l۸	tο		
- IN	ıv	L	. 3	

Interest Period Start Date Interest Period End Date **Day Count** Interest Payment Date Relevant 1mths Euribor (%)

#### Class A

**Bloomberg Ticker** 

ISIN

Total Number of Notes (based on €100,000 denomination)

Total Principal Amount Outstanding at the Start of the Period

Principal Amount Outstanding per denomination at the Start of the Period

**Principal Payment Amount** 

Total Principal Amount Outstanding at the End of the Period

Principal Amount Outstanding per denomination at the End of the Period

Margin (%)

Interest Rate (%)

Interest Amount per Denomination

**Total Interest Amount** 

Interest Amount paid on Interest Payment Date

Original Fitch / DBRS Rating

Current Fitch / DBRS Rating

37th Month

26-Mar-2018 26-Apr-2018 31

26-Apr-2018 -0.371

38th Month

26-Apr-2018 25-May-2018 29 25-May-2018

-0.372

25-May-2018 25-Jun-2018 31 25-Jun-2018 -0.371

39th Month

25-Jun-2018 25-Jul-2018 30 25-Jul-2018 -0.370

40th Month

PELIS 2 A PTSSCWOM0008 5.459 € 144,699,510,85 € 26.506.60 € 34.107.704.58 € 110.591.806.27 € 20.258.62 1.150 0.779

€ 17.78

€ 97,061.02

€ 97.061.02

A+sf / A (low)(sf)


A+ (sf) / AA (sf)

PFLIS 2 A PTSSCWOM0008 5.459 € 110.591.806.27 € 20.258.62 € 29.999.401.75 € 80,592,404.52 € 14.763.22 1.150 0.778 € 12.70 € 69.329.30 € 69.329.30 A+sf / A (low)(sf) A+ (sf) / AA (sf)

PELIS 2 A PTSSCWOM0008 5.459 € 80.592.404.52 € 14.763.22 € 29,315,693.96 € 51.276.710.56 € 9.393.06 1.150 0.779 € 9.90 € 54.044.10 € 54.044.10 A+sf / A (low)(sf) A+ (sf) / AA (sf)

PELIS 2 A PTSSCWOM0008 5.459 € 51.276.710.56 € 9.393.06 € 31,407,960.57 € 19.868.749.99 € 3.639.63 1.150 0.780 € 6.11 € 33.354.49 € 33.354.49 A+sf / A (low)(sf) A+ (sf) / AA (sf)

Citibank N.A. Agency and Trust Citigroup Centre Canada Square, Canary Wharf London, E14 5LB United Kingdom





37th Month 38th Month 39th Month 40th Month Notes - continued

Class B

**Bloomberg Ticker** 

Collection Period End Date:

ISIN

Total Number of Notes (based on €100,000 denomination)

Total Principal Amount Outstanding at the Start of the Period

30-Jun-2018

Principal Amount Outstanding per denomination at the Start of the Period

**Principal Payment Amount** 

Total Principal Amount Outstanding at the End of the Period

Principal Amount Outstanding per denomination at the End of the Period

Margin (%)

Interest Rate (%)

Interest Amount per Denomination

**Total Interest Amount** 

Deferred Interest

Interest Amount paid on Interest Payment Date

Interest Amount Deferred to the next Interest Payment Date

Original Fitch / DBRS Rating

Current Fitch / DBRS Rating

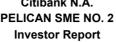
PELIS 2 B PTSSCXOM0007 764 € 76.400.000.00 € 100.000.00 € 0.00 € 76.400.000.00 € 100.000.00 1.600 1.229 € 105.83 € 80.854.12 € 0.00 € 80.854.12 € 0.00 Asf / NR A+ (sf) / NR

PELIS 2 B PTSSCXOM0007 764 € 76.400.000.00 € 100.000.00 € 0.00 € 76.400.000.00 € 100.000.00 1.600 1.228 € 98.92 € 75.574.88 € 0.00 € 75.574.88 € 0.00 Asf / NR A+ (sf) / NR

PELIS 2 B PTSSCXOM0007 764 € 76.400.000.00 € 100.000.00 € 0.00 € 76.400.000.00 € 100.000.00 1.600 1.229 € 105.83 € 80.854.12 € 0.00 € 80.854.12 € 0.00 Asf / NR A+ (sf) / NR

PELIS 2 B PTSSCXOM0007 764 € 76.400.000.00 € 100.000.00 € 0.00 € 76.400.000.00 € 100.000.00 1.600 1.230 € 102.50 € 78.310.00 € 0.00 € 78.310.00 € 0.00 Asf / NR A+ (sf) / NR

Davide Pluchino





Notes - continued

Collection Period End Date:

Class C

**Bloomberg Ticker** 

ISIN

Total Number of Notes at Start of Period (based on €100,000 denomination)

Total Principal Amount Outstanding at the Start of the Period

30-Jun-2018

Principal Amount Outstanding per denomination at the Start of the Period

**Principal Payment Amount** 

Total Principal Amount Outstanding at the End of the Period

Principal Amount Outstanding per denomination at the End of the Period

Margin (%)

Interest Rate (%)

Interest Amount per Denomination

**Total Interest Amount** 

Deferred Interest

Interest Amount paid on Interest Payment Date

Interest Amount Deferred to the next Interest Payment Date

Original Fitch / DBRS Rating

Current Fitch / DBRS Rating

37th Month

38th Month

39th Month

PELIS 2 C

PTSSCYOM0006

40th Month

PELIS 2 C PTSSCYOM0006

873 € 87,300,000.00

€ 100.000.00 € 0.00

€ 87.300.000.00

€ 100.000.00

3.000 2.629

€ 226.39

€ 197.638.47

€ 0.00 € 197.638.47

€ 0.00

BBBsf / NR

BBB+ (sf) / NR

PELIS 2 C PTSSCYOM0006

873 € 87,300,000.00

€ 100,000.00 € 0.00

€ 87.300.000.00 € 100.000.00

3.000

2.628 € 211.70

€ 184.814.10 € 0.00

€ 184.814.10

€ 0.00 BBBsf / NR BBB+ (sf) / NR

873 € 87.300.000.00 € 100.000.00 € 0.00 € 87.300.000.00 € 100.000.00

3.000 2.629

€ 226.39 € 197.638.47

€ 0.00 € 197.638.47

€ 0.00

BBBsf / NR BBB+ (sf) / NR

PELIS 2 C PTSSCYOM0006 873

€ 87,300,000.00 € 100.000.00

€ 0.00

€ 87.300.000.00 € 100.000.00

3.000

2.630 € 219.17

€ 191.335.41

€ 0.00

€ 191.335.41 € 0.00

BBBsf / NR

BBB+ (sf) / NR

Citibank N.A. Agency and Trust Citigroup Centre Canada Square, Canary Wharf London, E14 5LB United Kingdom



Notes - continued

Collection Period End Date:

Class D

**Bloomberg Ticker** 

ISIN

Total Number of Notes at Start of Period (based on €100,000 denomination)

Total Principal Amount Outstanding at the Start of the Period

30-Jun-2018

Principal Amount Outstanding per denomination at the Start of the Period

Additional Notes Issued

Class D Distribution Amount

Total Principal Amount Outstanding at the End of the Period

Principal Amount Outstanding per denomination at the End of the Period

37th Month

38th Month

39th Month

40th Month

PELIS 2 D PTSSCZOM0005

3.985 € 398.500.000.00

€ 100.000.00

€ 0.00 € 0.00

€ 398.500.000.00 € 100.000.00

PELIS 2 D PTSSCZOM0005

3.985 € 398.500.000.00 € 100.000.00

€ 0.00 € 0.00

€ 398,500,000.00 € 100.000.00

PELIS 2 D PTSSCZOM0005 3.985

€ 398.500.000.00 € 100.000.00

€ 0.00 € 0.00

€ 398.500.000.00 € 100.000.00

PELIS 2 D PTSSCZOM0005

3.985

€ 398.500.000.00 € 100.000.00

€ 0.00

€ 0.00

€ 398.500.000.00

€ 100.000.00

Class S

Bloomberg Ticker

ISIN

Total Number of Notes at Start of Period (based on €100,000 denomination)

Total Principal Amount Outstanding at the Start of the Period

Principal Amount Outstanding per denomination at the Start of the Period

Additional Notes Issued

Class S Return Amount

Total Principal Amount Outstanding at the End of the Period

Principal Amount Outstanding per denomination at the End of the Period

PELIS 2 S PTSSC1OM0008

211 € 21.100.000.00 € 100.000.00

€ 0.00 € 1.726.534.22

€ 21.100.000.00 € 100.000.00

PELIS 2 S PTSSC1OM0008

211 € 21.100.000.00 € 100.000.00

€ 0.00 € 0.00

€ 21.100.000.00 € 100.000.00

PELIS 2 S PTSSC1OM0008

211 € 21.100.000.00

€ 100.000.00 € 0.00

€ 1.313.173.43 € 21.100.000.00

€ 100.000.00

PELIS 2 S PTSSC1OM0008

211 € 21.100.000.00

€ 100.000.00 € 0.00

€ 1.476.339.29 € 21.100.000.00

€ 100.000.00

Davide Pluchino Vice President tel: +44 20 7508 7547 fax: +44 20 7500 5877

davide.pluchino@citi.com



Collection Period End Date: 30-Jun-2018

Ledgers & Accounts	37th Month	38th Month	39th Month	40th Month
Class A Principal Deficiency Ledger				
Class A Principal Deficiency Ledger Opening Balance Deemed Principal Loss Principal Draw Amount Funds received from waterfall Class A Principal Deficiency Ledger Closing Balance	€ 0.00 € 0.00 € 0.00 € 0.00 € 0.00	€ 0.00 € 0.00 € 0.00 € 0.00	€ 0.00 € 0.00 € 0.00 € 0.00	€ 0.00 € 0.00 € 0.00 € 0.00 € 0.00
Class B Principal Deficiency Ledger				
Class B Principal Deficiency Ledger Opening Balance Deemed Principal Loss Principal Draw Amount Funds received from waterfall Class B Principal Deficiency Ledger Closing Balance	€ 0.00 € 0.00 € 0.00 € 0.00 € 0.00	€ 0.00 € 0.00 € 0.00 € 0.00	€ 0.00 € 0.00 € 0.00 € 0.00 € 0.00	€ 0.00 € 0.00 € 0.00 € 0.00
Class C Principal Deficiency Ledger				
Class C Principal Deficiency Ledger Opening Balance Deemed Principal Loss Principal Draw Amount Funds received from waterfall Class C Principal Deficiency Ledger Closing Balance	€ 0.00 € 529,309.11 € 0.00 € 529,309.11 € 0.00	€ 0.00 € 1,954,946.95 € 0.00 € 1,823,437.14 € 131,509.81	€ 131,509.81 € 424,411.51 € 0.00 € 555,921.32 € 0.00	€ 0.00 € 500,651.89 € 0.00 € 500,651.89 € 0.00



Collection Period End Date: 30-Jun-2018

Ledgers & Accounts - continued	37th Month	38th Month	39th Month	40th Month
Retained Principal				
Principal Deposit Ledger Opening Balance Balance added to Available Principal Distribution Amount Funds Received from Principal waterfall Principal Deposit Ledger Closing Balance	€0.00 €0.00 €0.00 €0.00	€0.00 €0.00 €0.00 €0.00	€0.00 €0.00 €0.00 €0.00	€0.00 €0.00 €0.00
Cash Reserve Account				
Cash Reserve Account Opening Balance Cash Reserve Account Required Balance Cash Reserve debited to Available Interest Distribution Amount Funds received from waterfall Cash Reserve Account Closing Balance	€16,375,085.57 €16,375,085.57 €16,375,085.57 €16,375,085.57 €16,375,085.57	€16,375,085.57 €16,375,085.57 €16,375,085.57 €16,375,085.57 €16,375,085.57	€16,375,085.57 €16,375,085.57 €16,375,085.57 €16,375,085.57 €16,375,085.57	€16,375,085.57 €16,375,085.57 €16,375,085.57 €16,375,085.57 €16,375,085.57
Class S Principal Ledger				
Class S Principal Ledger Opening Balance Set-off Required Balance Debit the Class S Principal Ledger excess over Set-off Required Balance Debit any Set-off rights excercised by Borrowers Credits to the Class S Principal Ledger from additional note issuance	€9,468,743.00 €9,165,520.00 €303,223.00 €0.00	€9,165,520.00 €8,958,334.00 €207,186.00 €0.00	€8,958,334.00 €8,438,883.00 €519,451.00 €0.00 €0.00	€8,438,883.00 €7,931,747.00 €507,136.00 €0.00
Class S Principal Ledger Ending Balance	€9,165,520.00	€8,958,334.00	€8,438,883.00	€7,931,747.00

Citibank N.A.
Agency and Trust
Citigroup Centre
Canada Square, Canary Wharf
London, E14 5LB
United Kingdom

### Citibank N.A. **PELICAN SME NO. 2**





**Available Funds** 37th Month 38th Month 39th Month 40th Month

#### **Available Interest Distribution Amount**

Collection Period End Date:

Interest Collection Proceeds received by Issuer as interest payments Proceeds of any Authorised Investment Amount standing to the credit of the Cash Reserve Account Interest accrued and credited to Transaction Accounts Principal Draw Amount Class S Principal Ledger excess over Set-off Risk Required Balance Available Principal Distribution Amount remaining after redemption of the Notes Less any Withheld Amount Total

30-Jun-2018

€2,435,626.85	€2,058,548.81	€1,792,216.81	€1,851,240.98
€0.00	€0.00	€0.00	€0.00
€16,375,085.57	€16,375,085.57	€16,375,085.57	€16,375,085.57
€0.00	€0.00	€0.00	€0.00
€0.00	€0.00	€0.00	€0.00
€303,223.00	€207,186.00	€519,451.00	€507,136.00
€0.00	€0.00	€0.00	€0.00
€0.00	€0.00	€0.00	€0.00
€19,113,935.42	€18,640,820.38	€18,686,753.38	€18,733,462.55

#### **Available Principal Distribution Amount**

**Principal Collection Proceeds** Proceeds from additional Class D Note Issuance Principal Collections retained from prior period Set-off amounts excercised by Borrowers Available Interest Distribution Amount for PDL curing Less any Principal Draw Amounts Total

€33,578,395.47
€0.00
€0.00
€0.00
€529,309.11
€0.00
€34,107,704.58

€28,175,964.61
€0.00
€0.00
€0.00
€1,823,437.14
€0.00
€29,999,401.75

€28,759,772.64
€0.00
€0.00
€0.00
€555,921.32
€0.00
€29,315,693.96

€30,907,308.68
€0.00
€0.00
€0.00
€500,651.89
€0.00
€31,407,960.57

Collection Period End Date: 30-Jun-2018



#### **Pre-Enforcement Interest Payment Priorities**

**first**, in or towards payment of the Issuer's liability to tax, in relation to this transaction, if any;

**second**, in or towards payment of the Common Representative's Fees and the Common Representative's Liabilities;

**third**, in or towards payment of the Issuer Expenses, excluding the Issuer's liability to tax, paid under item (a) above;

**fourth**, in or towards payment pari passu on a pro rata basis of the Interest Amount due on the Class A Notes:

**fifth**, to the extent there are Class A Notes outstanding, in or towards payment to the Cash Reserve Account up to the Cash Reserve Account Required Balance;

**sixth**, in or towards reduction pari passu on a pro rata basis, of the debit balance on the Class A Principal Deficiency Ledger until such balance is equal to zero;

**seventh**, in or towards payment of the Interest Amount, Deferred Interest Amount Arrears and any default interest thereon due and payable on any Interest Payment Date in respect of the Class B Notes pari passu on a pro rata basis but so that such Interest Amount will be paid before such Deferred Interest Amount Arrears which shall, in turn, be paid before any default interest in accordance with Condition 6.14 (Deferral of Interest Amounts in Arrears);

**eighth**, to the extent there are no Class A Notes outstanding but there are Class B Notes outstanding, in or towards payment to the Cash Reserve Account up to the Cash Reserve Account Required Balance;

**ninth**, in or towards reduction pari passu on a pro rata basis, of the debit balance on the Class B Principal Deficiency Ledger until such balance is equal to zero;

37th Month	38th Month	39th Month	40th Month
€0.00	€0.00	€0.00	€0.00
€0.00	€0.00	€0.00	€0.00
€107,452.91	€112,579.39	€110,036.37	€78,385.90
€97,061.02	€69,329.30	€54,044.10	€33,354.49
€16,375,085.57	€16,375,085.57	€16,375,085.57	€16,375,085.57
€0.00	€0.00	€0.00	€0.00
€80,854.12 €75,574.88		€80,854.12	€78,310.00
€0.00	€0.00		€0.00
€0.00	€0.00		€0.00

Collection Period End Date: 30-Jun-2018



#### **Pre-Enforcement Interest Payment Priorities - continued**

tenth, in or towards payment of the Interest Amount, Deferred Interest Amount Arrears and any default interest thereon due and payable on any Interest Payment Date in respect of the Class C Notes pari passu on a pro rata basis but so that such Interest Amount will be paid before such Deferred Interest Amount Arrears which shall, in turn, be paid before any default interest in accordance with Condition 6.14 (Deferral of Interest Amounts in Arrears);

**eleventh**, to the extent there are no Class A Notes and Class B Notes outstanding but there are Class C Notes outstanding, in or towards payment to the Cash Reserve Account up to the Cash Reserve Account Required Balance; **twelfth**, in or towards reduction pari passu on a pro rata basis, of the debit balance on the Class C Principal Deficiency Ledger until such balance is equal to zero;

**thirteenth**, in or towards payment of any Class S Return Amount due and payable in respect of the Class S Notes, Interest;

**thirteenth**, in or towards payment of any Class S Return Amount due and payable in respect of the Class S Notes, Principal; and

**fourteenth**, in or towards payment of any Class D Distribution Amount due and payable in respect of the Class D Notes, Interest

**fourteenth**, in or towards payment of any Class D Distribution Amount due and payable in respect of the Class D Notes, Principal.

37th Month 38th Month		39th Month	40th Month
€197,638.47	€184,814.10	€197,638.47	€191,335.41
€0.00	€0.00	€0.00	€0.00
€529,309.11	€1,823,437.14	€555,921.32	€500,651.89
€1,726,534.22	€0.00	€1,313,173.43	€1,476,339.29
€0.00	€0.00	€0.00	€0.00
€0.00	€0.00	€0.00	€0.00
€0.00	€0.00	€0.00	€0.00

Collection Period End Date: 30-Jun-2018



#### Pre-Enforcement Principal Payment Priorities

#### A) During the Revolving Period:

**first**, provided the Portfolio Tests have been met in or towards the purchase of Additional SME Loans Portfolios (to the extent such Additional SME Loans Portfolios are offered to be sold and assigned to the Issuer by the Originator);

second, if no Additional SME Loans Portfolios are offered to be sold and assigned to the Issuer by the Originator, or if the Portfolio Tests have not been met, or if the Available Principal Distributions Amount exceeds the amount of Additional SME Loans offered to the Issuer, the Transaction Manager shall credit any remaining amounts to the Payment Account (which, for the avoidance of doubt shall remain to the credit of the Payment Account and be applied towards the Available Principal Distribution Amount in the following Interest Payment Date) up to a maximum amount corresponding to 10 (ten) per cent. of the Principal Outstanding Balance of the Initial SME Loans Portfolio. If the remaining amounts mentioned above exceed the 10 (ten) per cent. threshold on any Interest Payment Date, such excess shall be applied in accordance with item B);

B) After the end of the Revolving Period:

**first**, during the Offering Period and provided the Portfolio Tests have been met, in or towards the purchase of Further Advance SME Loans:

37th Month	38th Month	39th Month	40th Month
€0.00	€0.00	€0.00	€0.00
€0.00	€0.00	€0.00	€0.00
€0.00	€0.00	€0.00	€0.00

Collection Period End Date:

30-Jun-2018



Pre-Enforcement Principal Payment Priorities	37th Month	38th Month	39th Month	40th Month	
second, if no Further Advance SME Loans are offered to be sold and assigned to the Issuer by the Originator, or if the Portfolio Tests have not been met, or if the Available Principal Distributions Amount exceeds the amount of Further Advance SME Loans offered to the Issuer, the Transaction Manager shall credit any remaining amounts to the Payment Account (which, for the avoidance of doubt shall remain to the credit of the Payment Account and be applied towards the Available Principal Distribution Amount in the following Interest Payment Date) up to a maximum amount corresponding to 10 (ten) per cent. of the Principal Outstanding Balance of the Initial SME Loans Portfolio. If the remaining amounts mentioned above exceed the 10 (ten) per cent. threshold on any Interest Payment Date, such excess shall be applied in accordance with item B (iii) below;	€0.00	€0.00	€0.00	€0.00	
third, in or towards payment, pari passu, on a pro rata basis, of the Principal Amount Outstanding of the Class A Notes until all Class A Notes have been	€34,107,704.58	€29,999,401.75	€29,315,693.96	€31,407,960.57	
redeemed in full;  fourth, in or towards payment, pari passu, on a pro rata basis, of the Principal  Amount Outstanding of the Class B Notes until all Class B Notes have been	€0.00	€0.00	€0.00	€0.00	
redeemed in full;  fifth, in or towards payment, pari passu, on a pro rata basis, of the Principal  Amount Outstanding of the Class C Notes until all Class C Notes have been	€0.00	€0.00	€0.00	€0.00	
redeemed in full; sixth, in or towards payment, pari passu, on a pro rata basis, of the Principal Amount Outstanding of the Class D Notes until all Class D Notes have been	€0.00	€0.00	€0.00	€0.00	
redeemed in full; and seventh, in or towards the Available Interest Distribution Amount.	€0.00	€0.00	€0.00	€0.00	

Citibank N.A.
Agency and Trust
Citigroup Centre
Canada Square, Canary Wharf
London, E14 5LB
United Kingdom



Collection Period End Date: 30-Jun-2018

Portfolio Information	37th Month	38th Month	39th month	40th Month
Change in Aggregate Principal Outstanding Balance				
Aggregate Principal Balance at the start of collection period	700,162,814.77	666,295,032.71	638,095,547.90	609,240,876.41
Additional Purchased SME Loans	0.00	0.00	0.00	0.00
Principal advanced by Originator (with respect to Credit Facilities)	0.00	0.00	0.00	0.00
Total Principal Collections received (net principal collections)	33,542,664.03	27,776,252.44	28,759,772.64	30,907,308.68
Liquidation proceeds on defaulted loans	325,118.03	423,232.37	94,898.85	76,503.03
Principal Loss	0.00	0.00	0.00	0.00
Total Principal Balance at the end of the collection period	666,295,032.71	638,095,547.90	609,240,876.41	578,257,064.70
Deemed Principal Loss (DPL)				
Principal Balance of Loans in arrears > 2Y in period	529,309.11	1,954,946.95	424,411.51	500,651.89
Principal Balance of Written-off Loans in period	0.00	0.00	0.00	0.00
Cumulative Deemed Principal Loss	10,512,863.98	12,467,810.93	12,892,222.44	13,392,874.33
Cumulative Deemed Principal Loss Recovered	553,266.80	576,787.00	671,685.85	748,188.88
Net DPLs	9,959,597.18	11,891,023.93	12,220,536.59	12,644,685.45



29.153.649.87

37th Month 38th Month 39th month 40th Month **Portfolio Information** Principal balance of all overdue loans 2,300,739.16 3,105,369.68 9,631,881.20 6,545,058.72 1 month < overdue =< 2 months 4.746.904.45 1.798.151.41 2.079.170.81 8.795.181.68 2 month < overdue =< 3 months 3 month < overdue =< 6 months 6.126.391.98 6.952.971.69 5.538.463.10 7.152.652.93 6 month < overdue =< 9 months 2,782,999.25 2.243.309.67 5.659.414.06 4.118.387.83 9 month < overdue =< 12 months 2.465.879.19 2.592.402.62 2.309.365.18 2.684.383.42 12 months < overdue =< 24 months 13,771,492.83 12,062,582.17 10.269.888.77 10.298.708.01 8,934,123.89 8,250,468.75 9,936,717.64 9,903,560.86 24 months < overdue =< 36 months 856.427.90 1.170.010.17 1.532.679.61 2.927.108.69 Overdue > 36 months Overdue > 3 months (Delinquent Receivable) 34.253.659.90 34.957.993.96 35.213.371.58 36.115.364.77 28.127.267.92 28.005.022.27 29.674.908.48 28.962.711.84 Overdue > 6 months (Defaulted Receivable) 81.285.17 81.285.17 81.285.17 81.285.17 Written-off Loans (cumulative) **Gross Cumulative Default** 58,561,940.85 60,107,873.76 61,377,461.35 63,025,347.47

28,394,418.04

28,830,802.60

30-Jun-2018

Collection Proceeds in relation to such the Defaulted Receivables.

Collection Period End Date:

29.459.294.38



Collection Period End Date: 30-Jun-2018

Portfolio Information - continued	37th Month	38th Month	39th Month	40th Month
Collateral characteristics (at of the end of the collection period)				
Aggregate Principal Balance	666,295,032.71	638,095,547.90	609,240,876.41	578,257,064.70
Aggregate Principal Balance of Credit Facilities	42,189,402.11	34,201,200.69	19,356,047.97	9,945,473.18
Weighted average spread (%)	3.8530	3.8413	3.8357	3.8296
Weighted average interest rate (%)	3.5687	3.5575	3.5527	3.5469
Weighted average seasoning (months)	53.15	54.20	55.00	56.00
Weighted average remaining term (months)	62.78	63.32	64.60	65.68
Weighted LTV (current based on the last valuation of the properties) (%)	78.00	79.02	79.00	79.02
Number of Contracts	12,861	12,480	11,974	11,589
Ratios				
Set-Off Risk Required Balance	9,165,520.00	8,958,334.00	8,438,883.00	7,931,747.00
Prepayments of the period / Principal Balance at the start to the period (monthly CPR) (%)	2.96	2.88	0.31	1.32
Annual prepayment rate (average annualised CPR) (%)	41.96	40.53	3.78	17.10



Collection Period End Date: 30-Jun-2018

Portfolio Information - continued	37th Month	38th Month	39th Month	40th Month
Additional Purchase of SME Loans				
Additional Collateral Determination Date (aCDD) Additional Purchase Date Aggregate of Principal Outstanding Balance	0.00	0.00	0.00	0.00
Loans Profile				
Loan Type Originator advances during Calculation Period	Revolving 0.00	Revolving 0.00	Revolving 0.00	Revolving 0.00
Loan Type No of loans Total amount Average Loan Size Weighted Average Seasoning (by value) Months Weighted Average Spread (%) Weighted Average Remaining Term (by value) Months	Revolving 0 0.00 0.00 0.00 0.0000 0.0000	Revolving 0 0.00 0.00 0.00 0.000 0.000	Revolving 0 0.00 0.00 0.00 0.000 0.000	Revolving 0 0.00 0.00 0.00 0.0000 0.000
Loan Type No of loans Total amount Average Loan Size Weighted Average Seasoning (by value) Months Weighted Average Spread (%) Weighted Average Remaining Term (by value) Months	Term 0 0.00 0.00 0.00 0.0000 0.0000	Term 0 0.00 0.00 0.00 0.000 0.0000	Term 0 0.00 0.00 0.00 0.00 0.0000 0.000	Term 0 0.00 0.00 0.00 0.00 0.000 0.0000

Citibank N.A.
Agency and Trust
Citigroup Centre
Canada Square, Canary Wharf
London, E14 5LB
United Kingdom

37th Month



40th Month

Collection Period End Date: 30-J

30-Jun-2018

Permitted Variations
----------------------

Permitted variations done to date since collateral determination date (cumulative)

Permitted variations done to date since collateral determination date (cumulative) / initial portfolio amount %

#### Variations in Spreads (cumulative)

Number of loans affected

Aggregate Amount of loans affected (as at CP end)

Loan with highest reduction in spread % (max 1.0%)

#### **Variations in Maturity (cumulative)**

Number of loans affected

Aggregate Amount of loans affected (as at CP end)

Maturity date of the longest loan in the portfolio

Legal final maturity date

#### Other (cumulative)

Number of loans affected

Aggregate Amount of loans affected (as at CP end)

37 th Month	SOUT MOTHER	Setti Month	40th Month
212,509,685.88	213,135,569.65	213,331,899.10	213,663,202.74
19.47	19.52	19.54	19.57
1,569	1,588	1,606	1,653
176,872,229.84	176,930,181.41	177,126,510.86	177,419,757.54
1.00	1.00	1.00	1.00
159	160	160	160
26,746,304.42	26,913,426.77	26,913,426.77	26,913,426.77
23-Dec-2039	23-Dec-2039	23-Dec-2039	23-Dec-2039
25-Feb-2043	25-Feb-2043	25-Feb-2043	25-Feb-2043
36	37	37	38
8,891,151.62	9,291,961.47	9,291,961.47	9,330,018.43

39th Month

38th Month

37th Month

Collection Period End Date: 30-Jun-2018



40th Month

#### **Revolving Period**

- (a) the Business Day immediately following the Interest Payment Date that falls 24 (twenty four) months after the Closing Date; or
- (b) the date on which a Notification Event occurs; or
- (c) the date on which the Originator informs the Issuer, the Common Representative and the Transaction Manager that it wishes to end the Revolving Period; or
- (d) the date on which a breach of the Originator Representations and Warranties has occurred, if such breach is not capable of being remedied or, if such breach is capable of being remedied and has not been so remedied or the Issuer has been indemnified in respect thereof by the Originator on or prior to the next succeeding Interest Payment Date, from the Business Day immediately following such Interest Payment Date where the breach was not remedied; or (e) the date on which a Servicer Event occurs

#### Offering Period

- (a) the Business Day immediately following the Interest Payment Date that falls 12 (twelve) months after the Business Day immediately following the end of the Offering Period; or
- (b) the date on which a Notification Event occurs; or
- (c) the date on which the Originator informs the Issuer, the Common Representative and the Transaction Manager that it wishes to end the Offering Period; or
- (d) the date on which a breach of the Originator Representations and Warranties has occurred, if such breach is not capable of being remedied or, if such breach is capable of being remedied and has not been so remedied or the Issuer has been indemnified in respect thereof by the Originator on or prior to the next succeeding Interest Payment Date, from the Business Day immediately following such Interest Payment Date where the breach was not remedied; or (e) the date on which a Servicer Event occurs

or an inoman	our monar		Tour Monar
True	True	TRUE	True
False	False	FALSE	False
False	False	FALSE	False
False	False	FALSE	False
False	False	FALSE	False

39th Month

38th Month

False	False	FALSE	False
False	False	FALSE	False
TRUE	TRUE	TRUE	TRUE
False	False	FALSE	False
False	False	FALSE	False

Citibank N.A.
Agency and Trust
Citigroup Centre
Canada Square, Canary Wharf
London, E14 5LB
United Kingdom

### **PELICAN SME NO. 2 Investor Report**

37th Month





40th Month

	_	•				$\overline{}$		
	₹e	וסו	rΔI	$\sim$	Δ,	11	21	ďΩ
- 1	10			ı ıv	,_	ப	а	

**Portfolio Test** 

Collection Period End Date:

(a) the SME Loans which will be the subject of each Additional Purchase shall have substantially the same characteristics as the SME Loans in the Initial SME Loan Portfolio purchased on the Closing Date and shall comply with the Eligibility Criteria:

30-Jun-2018

- (b) the balances of the Class A Principal Deficiency Ledger, the Class B Principal Deficiency Ledger and the Class C Principal Deficiency Ledger shall be equal to zero:
- (c) the sum of the Principal Outstanding Balance of the SME Loans which are in arrears for a period between 90 and 180 days, shall not correspond to more than 4 (four) per cent. of the Principal Outstanding Balance of the SME Loans in the (d) the Principal Outstanding Balance of the Defaulted Receivables, less the Liquidation Proceeds in relation to such SME Loans, shall not correspond to more than 3 (three) per cent. of the Principal Outstanding Balance of the SME Loans in the Initial SME Loans Portfolio, on each Interest Payment Date; the Initial SME Loans Portfolio, on each Interest Payment Date;
- (e) the Principal Outstanding Balance in respect of the largest Borrower group should not exceed 1,10 (one point ten per cent.) of the Aggregate Principal Outstanding Balance of all SME Loans with the exception of 5 (five) Borrowers, whose Principal Outstanding Balance can individually be up to 1.80 (one point eighty) per cent.;
- (f) the Principal Outstanding Balance of the SME Loans in respect of the 10 (ten) largest Borrower groups should not exceed 12.5 (twelve point fifty) per cent. of the Aggregate Principal Outstanding Balance of all SME Loans;
- (g) the Principal Outstanding Balance of the SME Loans in respect of the 20 (twenty) largest Borrowers groups should not exceed 19 (nineteen) per cent. of the Aggregate Principal Outstanding Balance of all SME Loans;

N.App.	N.App.	-	-
N.App.	N.App.	-	-
N.App.	N.App.	-	-
N.App.	N.App.	-	-
N.App.	N.App.	-	-
N.App.	N.App.	-	-
N.App.	N.App.	-	-

39th Month

38th Month



Collection Period End Date:

30-Jun-2018

Portfolio Test - continued	37th Month	38th Month	39th Month	40th Month
(h) the Principal Outstanding Balance of the SME Loans in respect of the 50 (fifty) largest Borrowers groups should not exceed 28 (twenty eight) per cent. of the Aggregate Principal Outstanding Balance of all SME Loans	N.App.	N.App.	-	-
(i) the Principal Outstanding Balance of the SME Loans in respect of the 100 (hundred) largest Borrowers groups should not exceed 38 (thirty eight) per cent. of the Aggregate Principal Outstanding Balance of all SME Loans;	N.App.	N.App.	-	-
(j) the Principal Outstanding Balance of the SME Loans in respect of the Borrowers identified by any NACE Rev. 2 industry section (identified by letters A to U) should not exceed 22 (twenty two) per cent. of the Aggregate Principal Outstanding Balance of all SME Loans	N.Арр.	N.App.	-	-
(k) the Principal Outstanding Balance of the SME Loans in respect of the Borrowers identified by any two NACE Rev. 2 industry section (identified by letters A to U) should not exceed 37 (thirty seven) per cent. of the Aggregate Principal Outstanding Balance of all SME Loans	N.App.	N.App.	-	-
(I) the Aggregate Principal Outstanding Balance of the SME Loans in respect of Borrowers classified in the following codes using NACE Rev.2. (Nace "F" + "L68") does not exceed jointly 26 (twenty six) per cent. of the Aggregate Principal Outstanding Balance of all SME Loans	N.Арр.	N.App.	-	-
(m) the Principal Outstanding Balance of the SME Loans in respect of the Borrowers identified by "Building and Development" category as per the NACE Code Conversion table produced by DBRS should not exceed 35 (thirty five) per cent. of the Aggregate Principal Outstanding Balance of all SME Loans	N.App.	N.App.	-	-
(n) the Principal Outstanding Balance of the SME Loans in respect of the Borrowers located in one single Portuguese District should not exceed 31 (thirty one) per cent. of the Aggregate Principal Outstanding Balance of all SME Loans;	N.App.	N.App.	-	-
(o) the number of Borrowers groups in relation to SME Loans should be equal to or greater than 9.800 (nine thousand and eight hundred):	N.App.	N.App.	-	-



Collection Period End Date:

30-Jun-2018

Collection Period End Date: 30-Jun-2018	mivestor respont				
Portfolio Test - continued	37th Month	38th Month	39th Month	40th Month	
(p) the Principal Outstanding Balance of SME Loans under the form of term loans should be equal to or greater than 80 (eighty) per cent. of the Aggregate Principal	N.App.	N.App.	-	-	
Outstanding Balance of all SME Loans; (q) the Principal Outstanding Balance of SME Loans in respect of Borrowers qualified as Microenterprises or self-employed should be no greater than 50 (fifty) per cent. of the Aggregate Principal Outstanding Balance of all SME Loans;	N.App.	N.App.	-	-	
(r) the Principal Outstanding Balance of SME Loans under the form of term loans which do not have a French or linear amortisation should not be greater than 16 (sixteen) per cent. of the Aggregate Principal Outstanding Balance of all SME Loans under the form of term loans	N.App.	N.App.	-	-	
(s) the Principal Outstanding Balance of SME Loans under the form of term loans with a bullet amortisation should not be greater than 8 (eight) per cent of the Aggregate Principal Outstanding Balance of all SME Loans under the form of term loans.	N.App.	N.App.	-	-	
(t) the Principal Outstanding Balance of SME Loans supported by a first-rank mortgage should be greater than 20 (twenty) per cent. of the Aggregate Principal Outstanding Balance of all SME Loans of which at least 40 (fourty) per cent of these mortgages should correspond to residential mortgages	N.App.	N.App.	-	-	
(u) the weighted average CLTV for the mortgages supporting the SME Loans should be lower than 100 (one hundred) per cent.;	N.App.	N.App.	-	-	
(v) the weighted average margin of the SME Loans should be equal to or greater than 4 (four) per cent.;	N.App.	N.App.	-	-	
(w) the weighted average internal rating of the Borrowers in relation to the respective SME Loans should be equal to or lower than 4.4 (four point four);	N.App.	N.App.	-	-	
(x) the Principal Outstanding Balance of SME Loans with an internal rating of the Borrower equal to or lower than 4 (four) shall be equivalent to, at least, 50 (fifty) per cent. of the Aggregate Principal Outstanding Balance of all SME Loans;	N.App.	N.App.	-	-	



Collection Period End Date:

30-Jun-2018

Portfolio Test - continued	37th Month	38th Month	39th Month	40th Month
(y) the Principal Outstanding Balance of SME Loans with an internal rating of the Borrower equal to or lower than 5 (five) shall be equivalent to, at least, 80 (eighty) per cent. of the Aggregate Principal Outstanding Balance of all SME Loans;	N.App.	N.App.	-	-
(z) the weighted average time to maturity of SME Loans should be less than 6 (six) years;	N.App.	N.App.	-	-
(aa) the weighted average time to maturity of SME Loans under the form of term loans should be less than 7 (seven) years	N.App.	N.App.	-	-
(bb) the weighted average time to maturity of SME Loans in the form of revolving credit lines should be less than 1 (one) year	N.App.	N.App.	-	-
(cc) the Principal Outstanding Balance of SME Loans in relation to which interest is calculated on the basis of a 6 (six) month or 3 (three) month EURIBOR should be equal to, or greater than, 90 (ninety) per cent. of the Aggregate Principal	N.App.	N.App.	-	-
Outstanding Balance of all SME Loans (dd) the SME Loans included in the SME Loans Portfolio which are subject to	N.App.	N.App.	-	-
Permitted Variations shall not correspond to more than 20 per cent. of the (ee) the Gross Cumulative Default less the principal amounts collected in the SME Loans that went into default, divided by the Principal Outstanding Balance of the SME Loans in the Initial SME Loans Portfolio, shall not be higher than 10	N.App.	N.App.	-	-
Retention Undertaking of the Originator				
Does the Originator continue to hold the Retained Interest? (Y/N) Did the Originator reduce its credit exposure to the Retained Interest either through hedging or the sale or encumbrance of all or part of the Retained Interest? (Y/N)	Y N	Y N	Y N	Y N

Citibank N.A.
Agency and Trust
Citigroup Centre
Canada Square, Canary Wharf
London, E14 5LB
United Kingdom