citi Citibank N.A. **PELICAN FINANCE No. 2** Investor Report 31-Jul-2023 Collection Period End Date: 17th Period 18th Period 19th Period 20th Period Notes 25-May-2023 25-Jul-2023 26-Apr-2023 Interest Rate Period start date 26-Jun-2023 25-Aug-2023 26-Jun-2023 Interest Rate Period end date 25-May-2023 25-Jul-2023 32 31 Number of Davs in the Period 29 29 Interest Payment Date 25-May-2023 26-Jun-2023 25-Jul-2023 25-Aua-2023 2.956% 3.142% 3.413% 3.502% Relevant 1M Furibor rate Class A ISIN PTI SNTOM0007 PTLSNTOM0007 PTI SNTOM0007 PTLSNTOM0007 2.854 2.854 Total number of Notes 2.854 2.854 172.204.243.65 161.746.353.45 Total Principal Amount Outstanding as of the Start of the Interest Rate Period 177.278.776.73 166.760.552.54 60.337.86 56.673.56 62,115,90 58,430.47 Principal Amount Outstanding per denomination as of the start of the Interest Total Principal Amount Outstanding as of the end of the Interest Rate Period 166.760.552.54 156.656.089.54 172.204.243.65 161.746.353.45 Principal Amount Outstanding per denomination as of the end of the Interest 60.337.86 58.430.47 54.890.01 56,673.56 5.074.533.08 5,443,691.11 5.090.263.91 Principal Amount Paid on Interest Payment Date 5,014,199.09 0.700% 0.700% 0.700% Spread 0.700% 3.842% 4.202% Interest Rate 3.656% 4.113% 206.06 205.07 Interest Amount per denomination 182.94 193.59 522.105.70 588.096.63 552.519.40 585.261.21 Total Interest Amount Interest Amount paid on Interest Payment Date 522.105.70 588.096.63 552.519.40 585.261.21 **Original Ratings (DBRS)** AA (sf) AA (sf) AA (sf) AA (sf) Current Ratings (DBRS) AA (sf) AA (sf) AA (sf) AA (sf) Original Ratings (Fitch) A sf A sf AA- sf AA- sf

Current Ratings (Fitch)

AA-sf

AA-sf

AA-sf

AA-sf

Collection Period End Date: 31-Jul-2023	Citibank N.A. PELICAN FINANCE No. 2 Investor Report			citi
Notes	17th Period	18th Period	19th Period	20th Period
<u>Class B</u>				
ISIN Total number of Notes Total Principal Amount Outstanding as of the Start of the Interest Rate Period Principal Amount Outstanding per denomination as of the start of the Interest	PTLSNUOM0004 207 12,857,991.15 62,115.90	PTLSNUOM0004 207 12,489,936.37 60,337.86	PTLSNUOM0004 207 12,095,106.64 58,430.47	PTLSNUOM0004 207 11,731,427.87 56,673.56
Total Principal Amount Outstanding as of the end of the Interest Rate Period Principal Amount Outstanding per denomination as of the end of the Interest Principal Amount Paid on Interest Payment Date Spread Interest Rate Interest Amount per denomination Total Interest Amount Deferred Interest Interest Amount paid on Interest Payment Date Interest Amount deferred to the next Interest Payment Date Original Ratings (DBRS) Current Ratings (DBRS) Original Ratings (Fitch) Current Ratings (Fitch)	12,489,936.37 60,337.86 368,054.78 1.350% 4.306% 215.46 44,600.80 0.00 44,600.80 0.00 A (sf) A (sf) A (sf) A sf Asf	12,095,106.64 58,430.47 394,829.73 1.350% 4.492% 240.92 49,870.93 0.00 49,870.93 0.00 A (sf) A (sf) A (sf) A sf Asf	11,731,427.87 56,673.56 363,678.77 1.350% 4.763% 224.19 46,407.24 0.00 46,407.24 0.00 A (sf) A (sf) A (sf) A sf Asf	11,362,232.13 54,890.01 369,195.74 1.350% 4.852% 236.79 49,015.21 0.00 49,015.21 0.00 A (sf) A (sf) A (sf) A sf Asf

Collection Period End Date: 31-Jul-2023	Citibank N.A. PELICAN FINANCE No. 2 Investor Report			citi
Notes	17th Period	18th Period	19th Period	20th Period
<u>Class C</u>				
ISIN	PTLSNVOM0003	PTLSNVOM0003	PTLSNVOM0003	PTLSNVOM0003
Total number of Notes	175	175	175	175
Total Principal Amount Outstanding as of the Start of the Interest Rate Period	10,870,282.39	10,559,124.97	10,225,331.72	9,917,873.82
Principal Amount Outstanding per denomination as of the start of the Interest	62,115.90	60,337.86	58,430.47	56,673.56
Total Principal Amount Outstanding as of the end of the Interest Rate Period	10,559,124.97	10,225,331.72	9,917,873.82	9,605,751.82
Principal Amount Outstanding per denomination as of the end of the Interest	60,337.86	58,430.47	56,673.56	54,890.01
Principal Amount Paid on Interest Payment Date	311,157.42	333,793.25	307,457.90	312,122.00
Spread	2.250%	2.250%	2.250%	2.250%
Interest Rate	5.206%	5.392%	5.663%	5.752%
Interest Amount per denomination	260.50	289.19	266.55	280.71
Total Interest Amount	45,586.94	50,608.71	46,646.54	49,124.33
Deferred Interest	0.00	0.00	0.00	0.00
Interest Amount paid on Interest Payment Date	45,586.94	50,608.71	46,646.54	49,124.33
Interest Amount deferred to the next Interest Payment Date	0.00	0.00	0.00	0.00
Original Ratings (DBRS)	BBB (sf)	BBB (sf)	BBB (sf)	BBB (sf)
Current Ratings (DBRS)	BBB (sf)	BBB (sf)	BBB (sf)	BBB (sf)
Original Ratings (Fitch)	BBB+ sf	BBB+ sf	BBB+ sf	BBB+ sf
Current Ratings (Fitch)	BBB+sf	BBB+sf	BBB+sf	BBB+sf

Total number of Notes Total Principal Amount Outstanding as of the Start of the Interest Rate Period Principal Amount Outstanding per denomination as of the start of the Interest Total Principal Amount Outstanding as of the end of the Interest Rate Period Principal Amount Outstanding per denomination as of the end of the Interest Principal Amount Paid on Interest Payment Date Spread Interest Rate Interest Amount per denomination	-SNWOM0002 193 1,988,368.56 62,115.90 PTLSN PTLSN 000 60 60	NWOM0002 PTLS 193 345,206.37 11,7	SNWOM0002 PTLS 193 277,080.10 10,9	0th Period SNWOM0002 193 937,997.96 66,673.56
ISIN PT Total number of Notes Total Principal Amount Outstanding as of the Start of the Interest Rate Period Principal Amount Outstanding per denomination as of the start of the Interest Interest Rate Period Total Principal Amount Outstanding as of the end of the Interest Rate Period Principal Amount Outstanding per denomination as of the end of the Interest Total Principal Amount Outstanding per denomination as of the end of the Interest Rate Period Principal Amount Paid on Interest Payment Date Spread Interest Rate Interest Rate Interest Amount per denomination Interest Amount per denomination	193 1,988,368.56 11,6 62,115.90 60	193 645,206.37 11,2	193 277,080.10 10,9	193 937,997.96
Total number of Notes Total Principal Amount Outstanding as of the Start of the Interest Rate Period Principal Amount Outstanding per denomination as of the start of the Interest Total Principal Amount Outstanding as of the end of the Interest Rate Period Principal Amount Outstanding per denomination as of the end of the Interest Principal Amount Paid on Interest Payment Date Spread Interest Rate Interest Amount per denomination	193 1,988,368.56 11,6 62,115.90 60	193 645,206.37 11,2	193 277,080.10 10,9	193 937,997.96
Total number of NotesTotal Principal Amount Outstanding as of the Start of the Interest Rate PeriodPrincipal Amount Outstanding per denomination as of the start of the InterestTotal Principal Amount Outstanding as of the end of the Interest Rate PeriodPrincipal Amount Outstanding per denomination as of the end of the InterestPrincipal Amount Outstanding per denomination as of the end of the InterestPrincipal Amount Paid on Interest Payment DateSpreadInterest RateInterest Amount per denomination	1,988,368.56 11,6 62,115.90 60	645,206.37 11,2	277,080.10 10,9	937,997.96
Principal Amount Outstanding per denomination as of the start of the Interest Total Principal Amount Outstanding as of the end of the Interest Rate Period Principal Amount Outstanding per denomination as of the end of the Interest Principal Amount Paid on Interest Payment Date Spread Interest Rate Interest Amount per denomination	62,115.90 60			
Principal Amount Outstanding per denomination as of the start of the Interest Total Principal Amount Outstanding as of the end of the Interest Rate Period Principal Amount Outstanding per denomination as of the end of the Interest Principal Amount Paid on Interest Payment Date Spread Interest Rate Interest Amount per denomination		0,337.86 5	58,430.47 50	6,673.56
Principal Amount Outstanding per denomination as of the end of the Interest Principal Amount Paid on Interest Payment Date Spread Interest Rate Interest Amount per denomination	1 645 206 37 11 2			
Principal Amount Outstanding per denomination as of the end of the Interest Principal Amount Paid on Interest Payment Date Spread Interest Rate Interest Amount per denomination	1,070,200.07	277,080.10 10,9	937,997.96 10,5	593,771.98
Principal Amount Paid on Interest Payment Date Spread Interest Rate Interest Amount per denomination	60,337.86 58	8,430.47 5	6,673.56 54	4,890.01
Interest Rate Interest Amount per denomination	343,162.19 36	8,126.27 33	39,082.14 34	44,225.98
Interest Amount per denomination	4.250% 4	4.250%	4.250%	4.250%
	7.206% 7	7.392%	7.663%	7.752%
	360.57	396.46	360.69	378.31
Total Interest Amount	69,590.48 76	6,516.77 6	69,613.10 73	3,014.78
Deferred Interest	0.00	0.00	0.00	0.00
Interest Amount paid on Interest Payment Date	69,590.48 76	6,516.77 6	9,613.10 73	3,014.78
Interest Amount deferred to the next Interest Payment Date	0.00	0.00	0.00	0.00
Original Ratings (DBRS)				(high)(sf)
Current Ratings (DBRS)	B (high) (sf) B (ł	high) (sf) B	(high) (sf) B ((high) (sf)
Original Ratings (Fitch)	•	BB+sf		BB+sf
Current Ratings (Fitch)	BB+sf I	BB+sf	BB+sf	BB+sf

Collection Period End Date: 31-Jul-2023			citi	
<u>Notes</u>	17th Period	18th Period	19th Period	20th Period
Class E ISIN Total number of Notes Total Principal Amount Outstanding as of the Start of the Interest Rate Period Principal Amount Outstanding per denomination as of the start of the Interest Total Principal Amount Outstanding as of the end of the Interest Rate Period Principal Amount Outstanding per denomination as of the end of the Interest Principal Amount Outstanding per denomination as of the end of the Interest Principal Amount Paid on Interest Payment Date Spread Interest Rate Interest Amount per denomination Total Interest Amount Deferred Interest Interest Amount paid on Interest Payment Date Interest Amount deferred to the next Interest Payment Date Original Ratings (DBRS) Current Ratings (DBRS)	PTLSNYOM0000 174 10,808,166.48 62,115.90 10,498,787.10 60,337.86 309,379.38 0.000% 6.400% 320.24 55,722.10 0.00 55,722.10 0.00 Not Rated Not Rated	PTLSNYOM0000 174 10,498,787.10 60,337.86 10,166,901.24 58,430.47 331,885.86 0.000% 6.400% 343.26 59,726.43 0.00 59,726.43 0.00 59,726.43 0.00 Not Rated Not Rated	PTLSNYOM0000 174 10,166,901.24 58,430.47 9,861,200.24 56,673.56 305,701.00 0.000% 6.400% 301.24 52,416.02 0.00 52,416.02 0.00 Not Rated Not Rated	PTLSNYOM0000 174 9,861,200.24 56,673.56 9,550,861.79 54,890.01 310,338.45 0.000% 6.400% 312.33 54,346.17 0.00 54,346.17 0.00 Not Rated Not Rated
Original Ratings (Fitch) Current Ratings (Fitch)	Not Rated Not Rated	Not Rated Not Rated Not Rated	Not Rated Not Rated	Not Rated Not Rated

Collection Period End Date: 31-Jul-2023	Citibank N.A. PELICAN FINANCE No. 2 Investor Report			citi
<u>Notes</u>	17th Period	18th Period	19th Period	20th Period
Class X				
ISIN	PTLSNXOM0001	PTLSNXOM0001	PTLSNXOM0001	PTLSNXOM0001
Total number of Notes	10	10	10	10
Total Principal Amount Outstanding as of the Start of the Interest Rate Period	1.00	1.00	1.00	1.00
Principal Amount Outstanding per denomination as of the start of the Interest	0.10	0.10	0.10	0.10
Total Principal Amount Outstanding as of the end of the Interest Rate Period	1.00	1.00	1.00	1.00
Principal Amount Outstanding per denomination as of the end of the Interest	0.10	0.10	0.10	0.10
Principal Amount Paid on Interest Payment Date	0.00	0.00	0.00	0.00
Interest Amount paid on Interest Payment Date	343,073.94	260,436.66	497,919.73	473,608.08

Collection Period End Date: 31-Jul-2023	Citibank N.A. PELICAN FINANCE No. 2 Investor Report			citi
Principal Deficiency Ledgers (PDL's)	17th Period	18th Period	19th Period	20th Period
PDL Class A Amount	0.00	0.00	0.00	0.00
PDL Class B Amount	0.00	0.00	0.00	0.00
PDL Class C Amount	0.00	0.00	0.00	0.00
PDL Class D Amount	0.00	0.00	0.00	0.00
PDL Class E Amount	0.00	0.00	0.00	0.00
Deemed Principal Loss deducted from PDL	321,378.00	307,478.71	176,906.43	190,594.20





Available Interest Distribution Amount

(a) any Interest Collection Proceeds received by the Issuer during the Calculation Period immediately preceding such Interest Payment Date (less the amount of any Incorrect Payments made which are attributable to interest); plus

(b) where the proceeds or estimated proceeds of disposal or, on maturity, the maturity proceeds of any Authorised Investment received in relation to the Calculation Period immediately preceding such Interest Payment Date exceeds the original cost of such Authorised Investment, the amount of such excess together with interest thereon; plus

(c) interest accrued and credited to the Transaction Accounts during the Calculation Period immediately preceding such Interest Payment Date; plus
(d) any amounts received by the Issuer under the Cap Agreement on such Interest Payment Date, other than (i) Cap Collateral, (ii) any Replacement Cap Premium paid to the Issuer, (iii) any Cap Tax Credit Amounts, and (iv) any termination payment received by the Issuer from the Cap Counterparty (each of which will not be available to the Issuer to make payments to its creditors generally but may only be applied in accordance with the Collateral Account Priority of Payments); plus

(e) any Cap Collateral Account Surplus paid into the Payment Account in accordance with the Collateral Account Priority of Payments;

(f) on the First Interest Payment Date, any excess of the Class A Notes Issuance Premium over the sum of Cap Premium and the Up-front Transaction Expenses; less

(g) any amount paid, including any Third Party Expenses, during the Calculation Period immediately preceding such Interest Payment Date;

Total Available:

Citibank N.A.
Agency and Trust
Citigroup Centre
Canada Square, Canary Wharf
London, E14 5LB
United Kingdom

17th Period	18th Period	19th Period	20th Period
1,431,299.69	1,419,353.35	1,462,561.62	1,349,932.38
0.00	0.00	0.00	0.00
26,971.55	28,194.90	28,414.78	30,936.98
0.00	0.00	0.00	145,846.38
0.00	0.00	0.00	0.00
0.00	0.00	0.00	0.00
0.00	0.00	0.00	0.00
1,458,271.24	1,447,548.25	1,490,976.40	1,526,715.74



20th Period

0.00

833.33

6,697.41

44.221.02

585,261.21

0.00

0.00

49,015.21

0.00

49,124.33

0.00 833.33	0.00 833.33	0.00 833.33
833.33	833.33	833.33
0,152.58	5,428.32	5,038.93
5,227.37	48,551.76	42,675.68
22,105.70	588,096.63	552,519.40
0.00	0.00	0.00
0.00	0.00	0.00
4,600.80	49,870.93	46,407.24
0.00	0.00	0.00
15,586.94	50,608.71	46,646.54
1: 	5,227.37 22,105.70 0.00 0.00 4,600.80 0.00	5,227.37 48,551.76 22,105.70 588,096.63 0.00 0.00 0.00 0.00 4,600.80 49,870.93 0.00 0.00

31-Jul-2023

Collection Period End Date:



Collection Period End Date: 31-Jul-2023

Pre-Enforcement Interest Payments Priorites:	17th Period	18th Period	19th Period	20th Period
(k) eleventh, in or towards reduction of the debit balance on the Class C	0.00	0.00	0.00	0.00
Principal Deficiency Ledger until such balance is equal to zero;				
(I) twelfth, in or towards payment pari passu and on a pro rata basis of the	69,590.48	76,516.77	69,613.10	73,014.78
Interest Amount in respect of the Class D Notes, and thereafter any Deferred				
Interest Amount Arrears in respect of the Class D Notes;				
(m) thirteenth, in or towards reduction of the debit balance on the Class D	0.00	0.00	0.00	0.00
Principal Deficiency Ledger until such balance is equal to zero;				
(n) fourteenth, to the extent that (i) the Class E Notes are the Most Senior Class	55,722.10	59,726.43	52,416.02	54,346.17
of Notes or (ii) the debit balance the Class E Principal Deficiency Ledger does				
not exceed 50% of the Principal Amount Outstanding of the Class E Notes,				
in or towards payment pari passu and on a pro rata basis of the Interest				
Amount in respect of the Class E Notes, and thereafter any Deferred Interest				
Amount Arrears in respect of the Class E Notes;				
(o) fifteenth, in or towards reduction of the debit balance on the Class E	321,378.00	307,478.71	176,906.43	190,594.20
Principal Deficiency Ledger until such balance is equal to zero;				
(p) sixteenth, to the extent that (i) the Class E Notes are not the Most Senior	0.00	0.00	0.00	0.00
Class of Notes and (ii) the debit balance of the Class E Principal Deficiency				
Ledger exceeds 50% of the Principal Amount Outstanding of the Class E				
Notes, in or towards payment pari passu and on a pro rata basis of the				
Interest Amount in respect of the Class E Notes, and thereafter any Deferred				
Interest Amount Arrears in respect of the Class E Notes;				
(q) seventeenth, in or towards payment to each of the Originators of any unpaid	0.00	0.00	0.00	0.00
balance of the relevant Purchase Price Interest Components;				

17th Dariad



20th Doriod

Collection Period End Date: 31-Jul-2023

Pre-Enforcement Interest Payments Priorites:

(r) eighteenth, in or towards payment of any amount payable to the Cap Counterparty in accordance with the terms of the Cap Agreement to the extent that the available collateral standing to the credit of the Collateral Account is insufficient to cover such amount in accordance with the Collateral Account Priority of Payments;

(s) nineteenth, in or towards payment pari passu on a pro rata basis of the Principal Amount Outstanding of the Class X Notes (except for €1 (one euro), which will be redeemed on the Final Legal Maturity Date or the date on which an early redemption occurs in accordance with the Conditions); and (t) twentieth, in or towards payment pari passu on a pro rata basis of any Class X Distribution Amount due and payable in respect of the Class X Notes

Thin Period	Toth Period	Igin Period	20th Period
0.00	0.00	0.00	0.00
0.00	0.00	0.00	0.00
343,073.94	260,436.66	497,919.73	473,608.08

10th Doriod

10th Dariad



Collection Period End Date: 31-Jul-2023

Available Principal Distribution Amount

(a) the amount of any Principal Collection Proceeds received by the Issuer during the Calculation Period immediately preceding such Interest Payment Date (less the amount of any Incorrect Payments made which are attributable to principal);

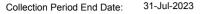
b) on the First Interest Payment Date, the difference between the aggregate Principal Amount Outstanding of the Notes on the Closing Date and the sum of the Purchase Price Principal Component and the Reserve Amount;
(c) prior to an Enforcement Event, such amount of the Available Interest Distribution Amount credited to the Payment Account (if any) and which is applied by the Transaction Manager on such Interest Payment Date in reducing the debit balance on the Principal Deficiency Ledgers; plus

(d) any excess of the Reserve Account credit balance over the Reserve Account Required Balance to be debited from the Reserve Account and credited to the Payment Account on such Interest Payment Date.

Total Available:

17th Period	18th Period	19th Period	20th Period
6,013,105.85	6,503,878.44	6,087,808.07	6,175,307.70
0.00	0.00	0.00	0.00
321,378.00	307,478.71	176,906.43	190,594.20
71,803.00	60,969.08	65,404.40	60,244.18
6,406,286.85	6,872,326.23	6,330,118.90	6,426,146.08

Citibank N.A. Agency and Trust Citigroup Centre Canada Square, Canary Wharf London, E14 5LB United Kingdom





Pre-Enforcement Principal Payments Priorites: (a) first, in or towards payment of the Principal Draw Amount; (b) second, prior to the occurrence of a Subordination Event, in or towards

payment pari passu on a pro rata basis of the Pro-Rata Amortisation Ratio Amount of the Class A Notes to the Class A Noteholders, the Pro-Rata Amortisation Ratio Amount of the Class B Notes to the Class B Noteholders, the Pro-Rata Amortisation Ratio Amount of the Class C Notes to the Class C Noteholders, the Pro-Rata Amortisation Ratio Amount of the Class D Notes to the Class D Noteholders and the Pro-Rata Amortisation Ratio Amount of the Class E Notes to the Class E Noteholders;

(c) third, after the occurrence of a Subordination Event, in or towards payment pari passu on a pro rata basis of the Principal Amount Outstanding of the Class A Notes until all the Class A Notes have been redeemed in full;

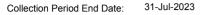
(d) fourth, after the occurrence of a Subordination Event, in or towards payment pari passu on a pro rata basis of the Principal Amount Outstanding of the Class B Notes until all the Class B Notes have been redeemed in full;

(e) fifth, after the occurrence of a Subordination Event, in or towards payment pari passu on a pro rata basis of the Principal Amount Outstanding of the Class C Notes until all the Class C Notes have been redeemed in full:

(f) sixth, after the occurrence of a Subordination Event, in or towards payment pari passu on a pro rata basis of the Principal Amount Outstanding of the Class D Notes until all the Class D Notes have been redeemed in full; and (g) seventh, after the occurrence of a Subordination Event, in or towards payment pari passu on a pro rata basis of the Principal Amount Outstanding of the Class E Notes until all the Class E Notes have been redeemed in full.

17th Period	18th Period	19th Period	20th Period
0.00	0.00	0.00	0.00
6,406,286.85	6,872,326.22	6,330,118.90	6,426,146.08
0.00	0.00	0.00	0.00
0.00	0.00	0.00	0.00
0.00	0.00	0.00	0.00
0.00	0.00	0.00	0.00
0.00	0.00	0.00	0.00
0.00	0.00	0.00	0.00

Citibank N.A.



citi

Post-Enforcement Payments Priorites:

(a) first, in or towards payment pari passu and on a pro rata basis of the Issuer's liability to tax, in relation to this Transaction, if any; (b) second, in or towards payment pari passu and on a pro rata basis of fees, Liabilities and expenses of the Common Representative, including the	0.00
Common Representative Liabilities;	0.00
(c) third, any remuneration due and payable to any receiver of the Issuer and all costs, expenses and charges incurred by such receiver in	
connection to the Transaction;	0.00
(d) fourth, in or towards payment pari passu and on a pro rata basis of the Issuer Expenses;	0.00
(e) fifth, in or towards payment pari passu and on a pro rata basis of accrued interest on the Class A Notes;	0.00
(f) sixth, in or towards payment pari passu and on a pro rata basis of the Principal Amount Outstanding on the Class A Notes until all the Class A Notes have been redeemed in full;	0.00
(g) seventh, in or towards payment pari passu and on a pro rata basis of accrued interest on, and any Deferred Interest Amount Arrears in respect of, the Class B Notes;	0.00
(h) eighth, in or towards payment pari passu and on a pro rata basis of the Principal Amount Outstanding on the Class B Notes until all the Class B Notes B Notes until all the Class B Notes until all the	0.00
(i) ninth, in or towards payment pari passu and on a pro rata basis of accrued interest on, and any Deferred Interest Amount Arrears in respect of, the Class C Notes;	0.00
(j) tenth, in or towards payment pari passu and on a pro rata basis of the Principal Amount Outstanding on the Class C Notes until all the Class C Notes Notes have been redeemed in full;	0.00
(k) eleventh, in or towards payment pari passu and on a pro rata basis of accrued interest on, and any Deferred Interest Amount Arrears in respect of, the Class D Notes;	0.00
(I) twelfth, in or towards payment pari passu and on a pro rata basis of the Principal Amount Outstanding on the Class D Notes until all the Class D Notes have been redeemed in full;	0.00
(m) thirteenth, in or towards payment pari passu and on a pro rata basis of accrued interest on, and any Deferred Interest Amount Arrears in respect of, the Class E Notes;	0.00
(n) fourteenth, in or towards payment pari passu and on a pro rata basis of the Principal Amount Outstanding on the Class E Notes until all the Class E Notes in full;	0.00
(o) fifteenth, in or towards payment to each of the Originators of any unpaid balance of the relevant Purchase Price Interest Components;	0.00
(p) sixteenth, in or towards payment of any amount payable to the Cap Counterparty in accordance with the terms of the Cap Agreement to the	0.00
extent that the available collateral standing to the credit of the Collateral Account is insufficient to cover such amount in accordance with the Collateral Account Priority of Payments;	

Citibank N.A.		Scott Brown
Agency and Trust		Assistant Vice President
Citigroup Centre		tel: +44 20 7500 1204
Canada Square, Canary Wharf		fax: +44 20 3060 4796
London, E14 5LB	Page 14 of 26	scott.brown@citi.com
United Kingdom		

Collection Period End Date: 31-Jul-2023

(q) seventeenth, in or towards payment pari passu and on a pro rata basis of the Principal Amount Outstanding on the Class X Notes (except for €1 (one euro); and

(r) eighteenth, in or towards the payment of any Class X Distribution Amount due and payable in respect of the Class X Notes.

Cash Reserve General Ledger

Funds credited at Previous IPD / Opening Balance	2,201,757.19	2,129,954.19	2,068,985.11	2,003,580.71
Deductions from Cash Reserve General Ledger Cash Reserve reduce shortfall Items (a), (b), (c), (d), (e), (h), (j) or (I) of the Pre-Enforcement Interest Payment Priorities Cash Reserve Transfer to Principal Available Funds	0.00 71,803.00	0.00 60,969.08	0.00 65,404.40	0.00 60,244.18
Additions to Cash Reserve General Ledger Funds Credited at IPD	0.00	0.00	0.00	0.00
Cash Reserve General Ledger Required Balance Target Cash Reserve General Ledger Amount Closing proceeds	2,129,954.19 2,129,954.19	2,068,985.11 2,068,985.11	2,003,580.71 2,003,580.71	1,943,336.53 1,943,336.53



0.00



Class A Pro-Rata Amortisation Ratio	17th Period	18th Period	19th Period	20th Period
Class A Principal Amount Outstanding minus	177,278,776.73	172,204,243.65	166,760,552.54	161,746,353.45
debit balance of the Class A Principal Deficiency Ledger	0.00	0.00	0.00	0.00
divided by the sum of the Aggregate Principal Amount Outstandings of the Listed Notes minus the aggregate debit balances of the Principal Deficiency Ledgers of the Listed	223,803,585.31	217,397,298.46	210,524,972.24	204,194,853.34
Notes; Class Pro-Rata Amortisation Ratio	79,21%	79,21%	79,21%	79,21%
Class A Pro-Rata Amortisation Amount				
(a) Available Principal Distribution Amount remaining after payment of the first item of the Pre-Enforcement Principal Payment Priorities	6,406,286.85	6,872,326.23	6,330,118.90	6,426,146.08
(b) Pro-Rata Amortisation Ratio of the relevant Class of Notes (a)*(b)	79,21% 5,074,533.08	79,21% 5,443,691.11	79,21% 5,014,199.10	79,21% 5,090,263.92

31-Jul-2023

Collection Period End Date:

citi Citibank N.A. **PELICAN FINANCE No. 2** Investor Report 31-Jul-2023 Collection Period End Date: **Class B Pro-Rata Amortisation Ratio** 17th Period 18th Period 19th Period 20th Period Class Principal Amount Outstanding 12,857,991.15 12,489,936.37 12,095,106.64 11,731,427.87 minus 0.00 0.00 0.00 0.00 debit balance of the Class A Principal Deficiency Ledger divided by the sum of the Aggregate Principal Amount Outstandings of the Listed Notes minus 223.803.585.31 217.397.298.46 210.524.972.24 204.194.853.34 the aggregate debit balances of the Principal Deficiency Ledgers of the Listed Notes: 5.75% 5.75% 5.75% 5.75% Class Pro-Rata Amortisation Ratio Class B Pro-Rata Amortisation Amount 6.406.286.85 6.872.326.23 6.330.118.90 6,426,146.08 (a) Available Principal Distribution Amount remaining after payment of the first item of the Pre-Enforcement Principal Payment Priorities 5.75% 5.75% 5.75% 5.75% (b) Pro-Rata Amortisation Ratio of the relevant Class of Notes 394.829.73 363.678.77 368.054.78 369.195.74 (a)*(b)

citi Citibank N.A. **PELICAN FINANCE No. 2** Investor Report 31-Jul-2023 Collection Period End Date: **Class C Pro-Rata Amortisation Ratio** 17th Period 18th Period 19th Period 20th Period Class Principal Amount Outstanding 10,870,282.39 10,559,124.97 10,225,331.72 9,917,873.82 minus 0.00 0.00 0.00 0.00 debit balance of the Class A Principal Deficiency Ledger divided by the sum of the Aggregate Principal Amount Outstandings of the Listed Notes minus 223.803.585.31 217.397.298.46 210.524.972.24 204.194.853.34 the aggregate debit balances of the Principal Deficiency Ledgers of the Listed Notes: 4.86% 4.86% 4.86% 4.86% Class Pro-Rata Amortisation Ratio Class C Pro-Rata Amortisation Amount 6.406.286.85 6.872.326.23 6.330.118.90 6,426,146.08 (a) Available Principal Distribution Amount remaining after payment of the first item of the Pre-Enforcement Principal Payment Priorities 4.86% 4,86% 4.86% 4.86% (b) Pro-Rata Amortisation Ratio of the relevant Class of Notes 333.793.25 311.157.42 307.457.90 312.122.00 (a)*(b)

citi Citibank N.A. **PELICAN FINANCE No. 2 Investor Report** 31-Jul-2023 Collection Period End Date: 17th Period 18th Period 19th Period 20th Period Class D Pro-Rata Amortisation Ratio 11,645,206.37 11,277,080.10 11,988,368.56 10,937,997.96 Class Principal Amount Outstanding minus 0.00 0.00 0.00 0.00 debit balance of the Class A Principal Deficiency Ledger divided by the sum of the Aggregate Principal Amount Outstandings of the Listed Notes minus 223.803.585.31 217.397.298.46 210.524.972.24 204.194.853.34 the aggregate debit balances of the Principal Deficiency Ledgers of the Listed Notes: 5.36% 5.36% 5.36% 5.36% Class Pro-Rata Amortisation Ratio **Class D Pro-Rata Amortisation Amount** (a) Available Principal Distribution Amount remaining after payment of the 6.406.286.85 6.872.326.23 6.330.118.90 6,426,146.08 first item of the Pre-Enforcement Principal Payment Priorities (b) Pro-Rata Amortisation Ratio of the relevant Class of Notes 5.36% 5.36% 5.36% 5.36% 343.162.19 368.126.27 339.082.14 344,225.98 (a)*(b)

citi Citibank N.A. **PELICAN FINANCE No. 2 Investor Report** 31-Jul-2023 Collection Period End Date: 17th Period 18th Period 19th Period 20th Period Class E Pro-Rata Amortisation Ratio Class Principal Amount Outstanding 10,166,901.24 10.808.166.48 10,498,787.10 9,861,200.24 minus 0.00 debit balance of the Class A Principal Deficiency Ledger 0.00 0.00 0.00 divided by the sum of the Aggregate Principal Amount Outstandings of the Listed Notes minus 223.803.585.31 217,397,298.46 210.524.972.24 204.194.853.34 the aggregate debit balances of the Principal Deficiency Ledgers of the Listed Notes: 4.83% 4.83% 4.83% Class Pro-Rata Amortisation Ratio 4.83% **Class E Pro-Rata Amortisation Amount** (a) Available Principal Distribution Amount remaining after payment of the 6,872,326.23 6.330.118.90 6,426,146.08 6.406.286.85 first item of the Pre-Enforcement Principal Payment Priorities 4.83% 4.83% 4.83% (b) Pro-Rata Amortisation Ratio of the relevant Class of Notes 4.83% 309,379.38 331,885.86 305,701.00 310,338.45 (a)*(b)

Citibank N.A. PELICAN FINANCE No. 2

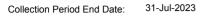


Collection Period End Date:	31-Jul-2023
-----------------------------	-------------

Investor Report

ubordination Event	Result	Yes / No
(a) an Insolvency Event occurs in respect of the Originators; or		No
(b) the Cumulative Default Ratio, at the immediately preceding Calculation Date, is equal to or higher than:		
(i) up to (and including) the third Interest Payment Date: 1.45% (one point forty five per cent.);	0.00	No
(ii) from (and excluding) the third Interest Payment Date to (and including) the sixth Interest Payment Date: 2.35% (two point thirty five per cent.);	0.00	
(iii) from (and excluding) the sixth Interest Payment Date to (and including) the ninth Interest Payment Date: 3.25 % (three point twenty five per cent.);	0.00	
(iv) from (and excluding) the ninth Interest Payment Date to (and including) the twelfth Interest Payment Date: 4.15% (four point fifteen per cent.);	0.00	
(v) from (and excluding) the twelfth Interest Payment Date to (and including) the fifteenth Interest Payment Date: 5.05% (five point zero five per cent.);	0.00	
(vi) from (and excluding) the fifteenth Interest Payment Date to (and including) the eighteenth Interest Payment Date: 5.95% (five point ninety five per cent.);	0.00	
(vii) from (and excluding) the eighteenth Interest Payment Date to (and including) the twenty first Interest Payment Date: 6.85% (six point eighty five per cent.);	1.19	
(viii) from (and excluding) the twenty first Interest Payment Date onwards: 7.75% (seven point seventy five per cent.); or (c) the debit balance on the Class E Principal Deficiency Ledger, at the immediately preceding Calculation Date, is higher than 0% (zero per cent.) of the Aggregate Principal Amount Outstanding of the Listed Notes on the Closing Date; (d) an Originator	0.00	
defaults in the performance or observance of any of its obligations under any of the Transaction Documents to which it is a party (unless such default is remedied within 5 (five) Business Days);		
 b) the debit balance on the Class E Principal Deficiency Ledger, at the immediately preceding Calculation Date, is higher than % (zero per cent.) of the Aggregate Principal Amount Outstanding of the Listed Notes on the Closing Date; 	0.00	No
I) an Originator defaults in the performance or observance of any of its obligations under any of the Transaction Documents to hich it is a party (unless such default is remedied within 5 (five) Business Days);		No
e) a Servicer Event occurs;		No
) a Ratings Event (as defined in the Cap Agreement) occurs and none of the remedies provided for in the Cap Agreement are ut in place within the terms required thereunder; or		No
a) the Clean-Up Call Condition is met.		No
 (a) Aggregate Principal Outstanding Balance of Receivables (b) Aggregate Principal Outstanding Balance of Receivables on Portfolio Determination Date 	199,181,155.15 356,774,137.78	

Citibank N.A.		Scott Brown Assistant Vice President
Agency and Trust		
Citigroup Centre		tel: +44 20 7500 1204
Canada Square, Canary Wharf		fax: +44 20 3060 4796
London, E14 5LB	Page 21 of 26	scott.brown@citi.com
United Kingdom		



10% of (b)

10% 81 (b)	33,077,413.78	
vent of Default	Γ	Yes / No
a) Non-payment: the Issuer fails to pay in full (i) the amount of interest due and payable on the Most Senior Class of Notes ar emains unremedied for 5 (five) Business Days, or (ii) any amount of interest or principal remaining due in respect of any class		No
Final Legal Maturity Date; or		No
(b) Breach of other monetary obligations: the Issuer defaults in the performance or observance of any of its other monetary ob respect of the Notes or the Common Representative Appointment Agreement and such default remains unremedied for 5 (five	•	
(c) Breach of other non-monetary obligations: the Issuer defaults in the performance or observance of any of its non-monetary respect of the Notes or the Common Representative Appointment Agreement and (i) such default is, in the opinion of the Com incapable of remedy, or (ii) being a default which is, in the opinion of the Common Representative, capable of remedy, remain (thirty) calendar days or such longer period as the Common Representative may agree after the Common Representative has thereof to the Issuer; or	nmon Representative, is unremedied for 30	No
(d) Issuer Insolvency: an Insolvency Event occurs with respect to the Issuer, or		No
(e) Unlawfulness: it is or will become unlawful for the Issuer to perform or comply with any of its obligations under or in respect Common Representative Appointment Agreement.	t of the Notes or the	No

Collection Period End Date: 31-Jul-2023	Citibank N.A. PELICAN FINANCE No. 2 Investor Report			citi
Collateral Pool Performance (as at the end of the Collection Period)	17th Period	18th Period	19th Period	20th Period
Banco Montepio				
Principal Outstanding Balance at the start of Calculation Period Total Principal Collections Principal Collections (from DPLs) Principal Loss Principal Increase Principal Outstanding Balance at the end of the Calculation Period Retired Receivable Substitution Receivable Principal Outstanding Balance after the purchase of Additional Consumer Loans	84,478,522.48 2,878,435.71 17,193.70 0.00 0.00 81,582,893.07 0.00 81,582,893.07	81,582,893.07 3,225,439.64 9,068.91 0.00 0.00 78,348,384.52 0.00 0.00 78,348,384.52	78,348,384.52 2,933,885.70 98,030.87 282,198.00 0.00 75,034,269.95 0.00 0.00 75,034,269.95	75,034,269.95 2,844,159.69 5,182.03 0.00 0.00 72,184,928.23 0.00 0.00 72,184,928.23
Banco Montepio Deemed Principal Loss Cumulative Deemed Principal Losses Cumulative Principal Collections (from DPLs) Cumulative Deemed Principal Loss - Cumulative Principal Collections (from DPLs) Banco Montepio's Principal Outstanding Balance of all past due loans	135,393.99 923,443.21 108,654.20 814,789.01	107,075.82 1,030,519.03 117,723.11 912,795.92	39,408.90 1,069,927.93 497,951.98 571,975.95	107,055.52 1,176,983.45 503,134.01 673,849.44
Non Delinquent Receivables (past due < 1 day) 1 day =< overdue =< 30 days 30 days < overdue =< 60 days 60 days < overdue =< 90 days 90 days < overdue =< 180 days 180 days < overdue =< 360 days 360 days < overdue =< 720 days Overdue > 720 days	78,408,274.65 2,111,386.72 240,726.79 143,478.60 253,182.61 275,737.08 150,106.62 0.00	75,531,943.68 1,699,223.86 257,302.05 92,821.53 306,369.21 232,707.98 228,016.21 0.00	72,969,665.15 1,334,056.07 152,765.38 140,034.12 275,807.11 157,182.80 4,759.32 0.00	69,798,200.69 1,599,368.65 180,392.84 66,338.52 273,789.77 251,409.99 15,427.77 0.00

Collection Period End Date: 31-Jul-2023	Citibank N.A. PELICAN FINANCE No. 2 Investor Report			citi
	17th Period	18th Period	19th Period	20th Period
Non past due but stage 3 or Restrutured Less than 90 days and stage 3 or less than 90 days and Restructured Delinquented Receivable > 1 day and < 90 days (past due) Defaulted Receivable (past due> 90 days or stage 3 or Restructured)	0.00 0.00 2,359,829.41 814,789.01	0.00 0.00 1,903,644.92 912,795.92	0.00 0.00 1,492,628.85 571,975.95	0.00 0.00 1,712,878.10 673,849.44
Montepio Crédito Principal Outstanding Balance at the start of Calculation Period Total Principal Collections Principal Collections (from DPLs) Principal Loss Principal Outstanding Balance at the end of the Calculation Period Retired Receivable Substitution Receivable Principal Outstanding Balance after the purchase of Additional Consumer Loans	140,098,756.40 3,134,670.14 64,037.03 0.00 136,900,049.23 0.00 0.00 136,900,049.23	$ \begin{array}{c} 136,900,049.23 \\ 3,278,438.80 \\ 63,149.45 \\ 0.00 \\ 133,558,460.98 \\ 0.00 \\ 0.00 \\ 133,558,460.98 \\ \end{array} $	133,558,460.98 3,153,922.37 25,030.46 0.00 130,379,508.15 0.00 0.00 130,379,508.15	130,379,508.15 3,331,148.01 52,133.22 0.00 126,996,226.92 0.00 0.00 126,996,226.92
Montepio Crédito Deemed Principal Loss Cumulative Deemed Principal Loss Cumulative Principal Collections (from DPLs) Cumulative Deemed Principal Loss - Cumulative Principal Collections (from DPLs)	185,984.01 2,648,225.25 271,271.77 2,376,953.48	200,402.89 2,848,628.14 334,421.22 2,514,206.92	137,497.53 2,986,125.67 359,451.68 2,626,673.99	83,538.68 3,069,664.35 411,584.90 2,658,079.45

Collection Period End Date: 31-Jul-2023	Citibank N.A. PELICAN FINANCE No. 2 Investor Report			citi
	17th Period	18th Period	19th Period	20th Period
Montepio Crédito's Principal Outstanding Balance of all past due loans				
Non Delinquent Receivables (past due < 1 day)	131,127,222.86	128,866,735.95	125,760,513.68	122,169,190.71
1 day < overdue =< 30 days	3,891,568.95	2,735,633.79	2,852,974.14	3,112,348.28
30 days < overdue =< 60 days	729,942.31	853,719.66	681,814.41	641,016.39
60 days < overdue =< 90 days	362,095.30	311,543.08	303,914.00	283,172.13
90 days < overdue =< 180 days	414,405.03	359,354.92	290,576.54	253,107.51
180 days < overdue =< 360 days	226,336.36	263,734.19	299,793.56	339,489.79
360 days < overdue =< 720 days	148,478.42	167,739.39	189,921.82	197,902.11
Overdue > 720 days	0.00	0.00	0.00	0.00
Non past due but stage 3 or Restructured	478,114.12	596,205.31	788,956.25	855,314.49
Less than 90 days and stage 3 or less than 90 days and Restructured	0.00	0.00	0.00	0.00
Delinquented Receivable > 1 day and < 90 days (past due)	3,873,987.01	2,773,723.42	2,781,276.73	3,024,271.25
Defaulted Receivable (past due> 90 days or stage 3 or Restructured)	2,376,953.48	2,514,206.92	2,626,673.99	2,658,079.45
Collateral Characteristics (as of the end of the Calculation Period)				
Principal Outstanding Balance	218,482,942.30	211,906,845.50	205,413,778.10	199,181,155.15
Proceeds from the subscription of the Notes / Available Funds	0.00	0.00	0.00	0.00
Weighted Average Spread (Floating Rate Consumer Loans)	6.87%	6.87%	6.86%	6.85%
Weighted Average Interest Rate	7.36%	7.49%	7.57%	7.63%
Weighted Average Seasoning (months)	38.41	39.25	40.07	40.89
Weighted Average Remaining Term (months)	61.16	60.53	59.97	59.36
Number of Consumer Loans	28,611.00	27,973.00	27,322.00	26,764.00

Citibank N.A. PELICAN FINANCE No. 2 Investor Report		citi		
17th Period	18th Period	19th Period	20th Period	
205,222.29	199,486.20 1 09%	182,204.57 1.14%	177,778.37 1.19%	
OK 0.00%	OK 0.00%	OK 0.00%	OK 0.00% OK	
0.80%	1.07%	0.94%	1.07%	
	PELICAN FINANCE No. 2 Investor Report 17th Period 205,222.29 1.00% OK 0.00% OK	205,222.29 199,486.20 1.00% 0K 0.00% 0K 0.80% 0K 1.07%	205,222.29 199,486.20 182,204.57 1.00% 0K 0.00% 0K 0.00% 0K 0.00% 0K 0.80% 1.07% 0.94%	

RETENTION UNDERTAKING OF THE ORIGINATORS

Do the Originators continue to hold the Retained Interest? (Y/N)Did the Originators reduce their credit exposure to the Retained Interest either through hedging or the sale or encumbrance of all or part of the Retained nterest? (Y/N)

Y	Y	Y	Y
Ν	Ν	N	Ν